


Table of Contents	
Movement Cards	Pg. 3-9
Wild Card Exercise Cards	Pg. 7
Terms of Use	Pg. 11
Favorite Designers	Pg. 12
Similar Products	Pg. 14

## Directions

- Print cards in color.
- Laminate if you wish.
   Cut cards apart.


- 4. Put on a l" ring for ease of use.
  5. Get a 9 x 12 White envelope and laminate front cover of this product on to the front.
- 6. Add finished cards. Put sideways in a file cabinet for easy storage.

All Rights Reserved. © 2019 Bossenmeyer

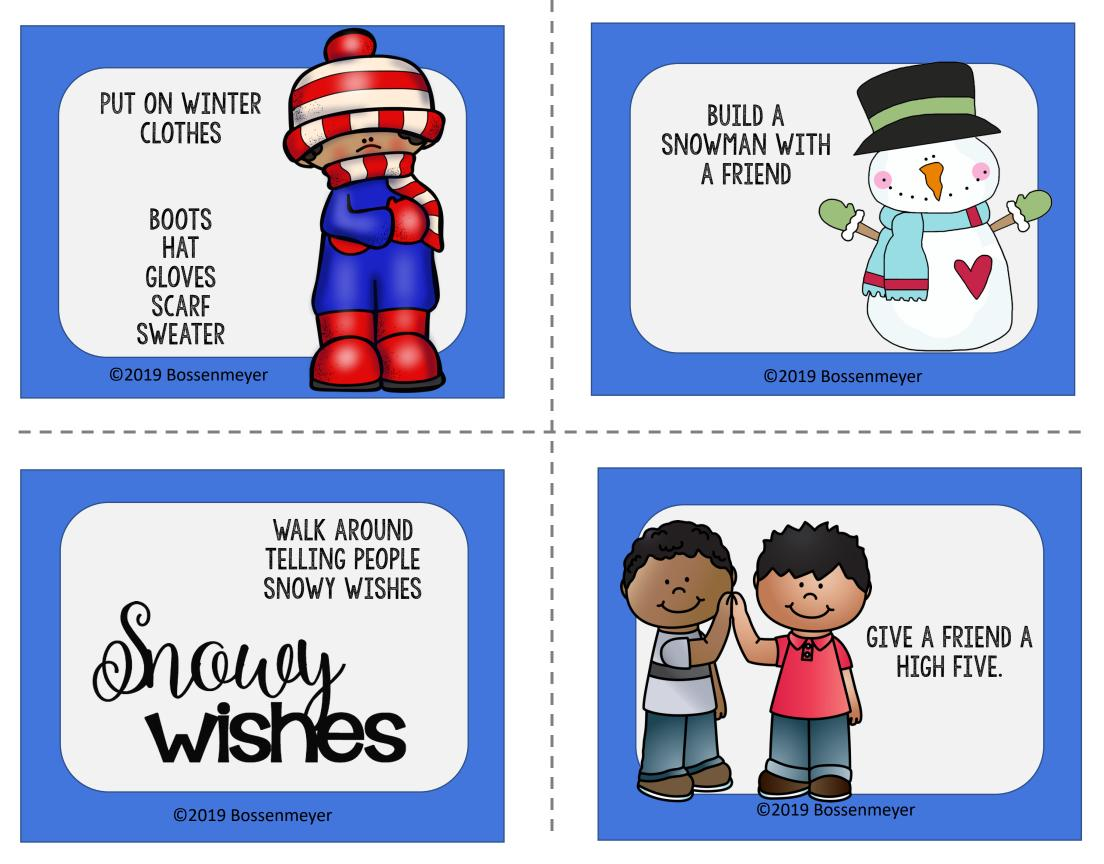











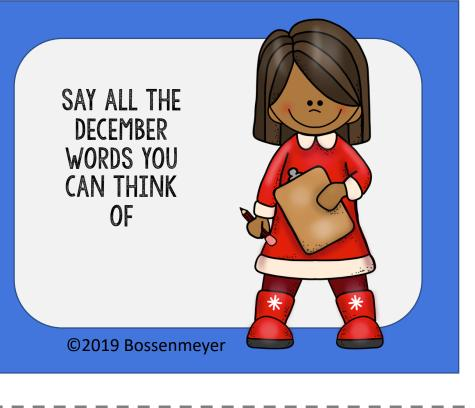















©2019 Bossenmeyer









## CHASING MY PRODUCTI THANK YOU FOR PUR

contents and intellectual property belongs to Dr. Melinda By purchasing this product, you are agreeing that the Bossenmeyer.

teacher. A school site license is available. Contact 951-245-Please note. This product is for personal use by a single 6970. Purchase orders are welcome.

You May:

- Use this item for personal use.
  - Use with you students.
- Recommend this product to others by providing a link for preview.

You May Not:

- Give this item to others.
- Post on a website or blog.
- Send the file to others for review. (Send a link instead).

©2017 Bossenmeyer All Rights Reserved.

Copying any part of this product or placing it on the internet in any form is strictly forbidden. Doing so is a violation of the Digital Millennium Copyright Act (DMCA).

## DR. MELINDA BOSSENMEYER, ED.D





